



# Walkthrough of PSLE English 2023 Paper (Paper 1)

**P6 ENGLISH** 



### Part 1: Situational Writing (15 marks)

1 The picture below shows two classmates, Amy and Nora, discussing an event page that they saw on their school website on 25 September 2023. Study the picture carefully.

# Read for Books

Open to Primary Six students!

**Venue:** School hall **Time:** 2 p.m.



### Before the Event

 Sign up as a group of three by scanning the QR code:



Limited to the first 50 groups only!


### **Event Day**

- Read silently in your group for 20 minutes.
- Submit one of the following to any teacher in the hall to upload to the event page:
  - o a group photo taken at the photo booth
  - a group comment about the joy of reading on a piece of paper

For every photo or comment uploaded,

Glory Bookstore will donate a new book to

the school library!



### Your Task

Imagine you are Amy.

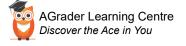
Write an email to your classmate, Gary, to persuade him to join your group.

You are to refer to the picture and information on the previous page for your email.

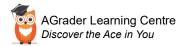
In your email, include the following key information:

- the date and time of the school event
- two things your group will do at the event to get a new book for the library
- one reason why Gary will be keen to join the event
- why he needs to get back to you soon

You may reorder the points. Remember to write in complete sentences.



Dear Gary,
During the event, we will read silently in our group for twenty minutes. After
that, all we need to do is write a comment about the joy of reading to upload to the
event page
We would love to have you as part of our group, and I am sure your
participation will make a difference. Sign-ups are limited to the first fifty groups



# Part 2: Continuous Writing (40 marks)

2 Write a composition of <u>at least 150 words</u> about a change for the better.

The pictures are provided to help you think about this topic.

Your composition should be based on one or more of these pictures.


Consider the following points when you plan your composition:


- What was the change?
- How was it a change for the better?

You may use the points in any order and include other relevant points as well.



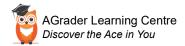






## Skill: 5 senses

Using the five senses in writing	g makes your s	tory more vivid and real, allowing reade
to imagine the scenes more c	learly and feel	more involved in what is happening. E
describing what characters _		
		ou make the story come alive.
· ·	0	Bara data
\ \frac{1}{2}	Sense	Description
)		
7.5		
7 R		
The state of the s		
Tell: John was running as fast		
as he could but found it a		
struggle.		
Show:		



Skill: Characterisation			
Characterisation refers to deve It is a very important way to sh			haracters ers!
It includes the following technic	ques:		
	Sense	Description	
Tell: Admiring her neat room, Lucy felt pleased.			
Lucy left pleased.			
Show:			
<del></del>			

